





Commanding Leader

Calendar of Events

* Designates CVC Event

*January 12, 2019 Saturday@2:00pm Silver Diner 10890 West Broad Street Glen Allen, VA 23060 (804) 346-2020

February 8-10, 2019 57th Annual Rods & Customs Car Show at Meadow Event Park 13111 Dawn Blvd Doswell, VA 23047 804-994-2800 The East Coasts Biggest & Largest **Indoor Rod & Custom Show** INFO: Brian Wenk (804) 266-1483 Website: asphaltangels.net



February 15-17, 2019 The Virginia International Auto Show **Greater Richmond Convention Center** Richmond, VA

> *March 9, 2019 Saturday@2:00pm *** Annual Meeting *** **River City Diner** 11430 W Huguenot Rd Midlothian, VA 23113 (804) 897-9518



September 11-14, 2019 Studebaker Drivers Club International Meet Mansfield, Ohio **HOST:** Heart of Ohio SDC Chapter Chair: Dave Hamblin (419) 947-1360 Email: daveh2949@centurylink.net Meet flyer attached

Car Club Council of Central Virginia

For more events in Central Virginia, go to the Car Club Council of Central Virginia website: http://carclubcouncil.com/

CVC/SDC Meet \sim November 10th, 2018



Jim Jett's 1963 GT Hawk R-1



Gilbert Riggins 1959 Studebaker Silve.



Buzz Horne's 1957 Studebaker Golden

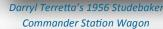


George Marshall's 1961 Studebaker















The Keystone Truck and Tractor Museum, located in Colonial Heights Virginia, was the sight of Central Virginia Chapter's November gathering.

Arriving in Studebakers were Bruce Grosvenor, Buzz Horne, Jim Jett, George Marshall, Gilbert Riggins and Darryl Terratta. Chris Mendl drove his Corvette. Also joining the group was Gary Hern.

After spending some time with our cars, we went for lunch at Sibley's B-B-Q Restaurant which is located the Museum.

tour began the Our in Museum's gift shop. Upon entry, you are welcomed by a vast display of tractors covering decades of production by many manufactures.

From the tractor exhibit, we entered the impressive collection of trucks. All the big names are represented. There are two Studebaker trucks and a Pierce Arrow firetruck.

From trucks to the vintage car collection, we discovered a 1957 Studebaker Golden Hawk.

Tractors, trucks, cars, toys, memorabilia and great food, Keystone has it all!



Keystone Truck and Tractor Museum November 10th, 2018



view more go to our website.

Below are a few pictures from the Keystone collection. To









(L-R, Top-Bottom) 1924 Pierce-Arrow CASE Tractor display 1948 Studebaker M16 1937 Studebaker Model J30M 1957 Studebaker Golden Hawk

Commanding Leader

Quarterly publication of the Central Virginia Chapter Studebaker Drivers Club Richmond, Virginia Jim Jett, Editor jsjett@centralvirginiachapter.org

Officers:

Jim Jett, President Preston Young, Vice-President George Marshall, Treasurer

Next Meet

January 12th, 2019, Saturday @ 2:00pm **Silver Diner**

> 10890 West Broad Street Glen Allen, VA 23060 (804) 346-2020

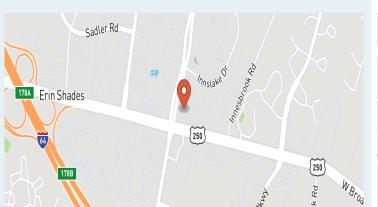
CVC will have our first meet of 2019 at the Silver Diner on CVC will have the Annual Business Meeting at the River City Diner in West Broad Street in Glen Allen, Virginia.

The diner is located on the corner of West Broad Street & Cox Road.

Click **HERE** to go to The Silver Diner website.

For driving instructions, click **HERE**.

LOCALLY OWNED & OPERATE



Annual Meeting ***

March 9th, 2019, Saturday @ 2:00pm **River City Diner**

> 11430 W Huguenot Rd Midlothian, VA 23113 (804) 897-9518

Midlothian Virginia this year.

At this meeting, we will have nominations for the chapter officer positions of President, Vice-President and Treasurer.

Chapter dues for 2019 should be paid by March 31, 2019. The dues can be paid anytime by mailing a check to the Treasurer at the address shown on the attached membership form, online via PayPal on our website at http://www.centralvirginiachapter.org/JoinCVC.html, or at this meeting.

Click **HERE** to go to the River City Diner website.

For driving instructions, click **HERE**.





Studebaker Tech Tip

Methods Of Opening Hoods With Defective Control Cables

Source: StudebakerParts.com

https://www.studebakerparts.com/studebakerparts/store/s/html/pages/h-control.html

When you experience a cable-operated hood release failure it, can happen for a variety of reasons, of which battery acid corrosion or old-age breakage are the most common. There are ways to open the hood without any damage to the car if you have this problem.

On a 1951 model Studebaker, you simply remove the six Phillips screws retaining the left grill and remove the grill. With a flashlight you can look up and see a hole approximately 7/16" in diameter about 2" behind the hood pin. Simply insert your screw driver into this hole, which is partially blocked by the release lever, and lever it to the left to release the hood latch. This will take less that ten minutes the second time you do it.

On the cable operated Hawk latches, these can be simply manually opened by reaching in below the front valence and overriding the cable control.

On Lark models, it is not too difficult to override a broken cable if you have about a 15" straight, narrow screw driver. From underneath the car, from off center of the right side of the latch, insert the screw driver to the right of the return spring pin and as far forward as possible and lever the latch left to the open position. This is a five minute operation on an AC-equipped convertible model and is easier on a conventional model.

On early Avanti cars Studebaker made a provision for this occurance. Inside the fender well directly under the hood latch assembly there is a rubber plug. Remove the plug and insert a short straight blade screwdriver into the lock operating lever. Lever or push the lever towards the center of the car to release the latch. There is a plug provided on both sides of the car to access both latches.

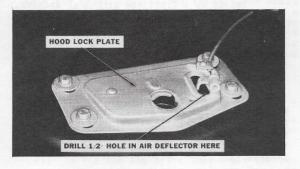
On early Avanti trunk latches that are cable operated, Studebaker made a provision for these also. You will need a 24" straight screw driver and a flashlight. First remove the rear seat shelf cover. The latch has a center release point that has to be turned. This is usually covered with carpet that has a

small hole in it that is hard to locate. My advice is to practice this at least once on a functioning trunk latch with a empty trunk. The small bit of carpet can be rolled back for easy access and returned to its proper place for shows. I hide a 24" screw driver diagonally under the drivers seat and it is not visible, but there if you need it.



HOOD LATCH - 6G AND 14A

Effective in production with Serial No. G269481 on the 6G Champion and Serial No. 4246336 on the 14A Commander, a slot will be added in the air intake deflector panel just below the hood lock plate to allow for opening



the hood in the event of cable breakage or failure.

Using a long handled screw driver from underneath the car between the radiator and the grill, the hood latch can be tripped and the hood opened. Where desired in the field, a 1/2" hole can be drilled in the air intake panel at the bottom of the elongated hole in the lock plate as shown in the illustration to avoid possible damage in forcing the hood open in case of cable breakage or an inoperative hood lock control.

Central Virginia Chapter Recognized by LeMay - America's Car Museum

The Central Virginia Chapter received a letter and plaque in recognition of the Chapter's contribution to the restoration of the historically significant Studebaker Avanti 1001, the first production Avanti, serial number 63R1001.

CVC is listed on the contributors' plaque in the museum display, as well as CVC member Herman Gantt as an individual contributor.




Central Virginia Chapter Newsletter "Commanding Leader" wins Award

The Central Virginia Chapter newsletter "Commanding Leader" received a Senior Second Place Award at the 54th Annual Studebaker Drivers Club International Meet held August 29th through September 1st, 2018, in Tacoma, Washington.

The newsletter competed in the Bi-Monthly/Quarterly Internet Newsletter Division.

The newsletter editor and CVC members thank the SDC Chapter Publications Committee for their recognition.





Photos and articles for Newsletter and Website

Do you have any photos of events you attended? Is there an upcoming event you would like to promote? Do you have any interesting information you would like to share?

If so, send them to the editor at jsjett@centralvirginiachapter.org

Studebaker Sightings

Sighted in the Richmond Times Dispatch from December 26th, 1962; a 1959 Studebaker Lark in the Willow Lawn Shopping Center parking lot on West Broad Street in Richmond, Virginia.





CVC/SDC apparel available

Items displaying the club logo are available to club members. The Polo Shirts are available in White, Navy or Black in Men's and Women's style. T-shirts are available in white or black in Men's and Women's style.

CVC/SDC apparel available Items can be ordered and paid for on the club website, go to:

http://centralvirginiachapter.org/ MemberStore.html



Classified Ads

Approved Classified Ads are free to all CVC/SDC members and available to non-members for \$5 per ad. Ads will be on the website for 90 days and in 1 newsletter unless renewed.

For Sale:

ONE (1) New air filter for 289 R-2 V8, \$17.25.





TWO (2) Rebuilt 12-volt generators, \$125.00 each.





ONE (1) Rebuilt Stromberg Model WW 2 barrel carburetor, \$300.00





Contact Jim Jett, (804) 920-2129

EMAIL: jsjett@va.freei.net

Membership

You don't have to own a Studebaker to be a member of the club. If you do, or are just interested in Studebaker automobiles, we would love to have you as a member. You can join and pay membership dues online or print and mail the membership application. Membership in the Studebaker Drivers Club is required to join the Central Virginia Chapter.

Link to join CVC/SDC:

http://centralvirginiachapter.org/JoinCVC.html

Link to join the Studebaker Drivers Club:

http://www.studebakerdriversclub.com/join.asp

1939 Studebaker Champion Coupe Project

Below are pictures of the car and the chassis. All the shop manuals and a lot of related information is included.

The engine was professionally rebuilt bored .040 over. The chassis was sanded and painted, then assembled.

\$3,500.00 or best offer.

Contact: Robert Jensen

EMAIL: rgrywolf@yahoo.com



© H = 0 ©



Mansfield is on the Lincoln Highway and the National Road is just south of Mansfield. The city is serviced with direct flights by three airports—Columbus, Cleveland, Akron-Canton—within 1 hour and 15 minutes driving-time (under 75 miles away).



OHIO is home to the National
Packard Museum (Warren)
Museum of the U.S. Air Force (Dayton)
seven Ohio-born U.S. Presidents and
the birthplace of aviation
(Wright Brothers, John Glenn, Neil



55th Studebaker Drivers
Club International Meet
Mansfield, Ohio 44906
Richland County
Fairgrounds
750 North Home Road

Wednesday thru Saturday SEPTEMBER 11 — 14 2019

The International Meet has not visited Ohio since 1977 (Cincinnati).

Ohio has been a big supporter of the International Meet with the number of attendees ranking in the top 12 states no matter where the meet is held across the country.

Ohio has four chapters and the fourth most populous state with SDC members (behind California, Pennsylvania, Indiana).

Dave Hamblin, chair
419.947.1360 or
daveh2949@centurylink.net
Jim Thompson, JoAnne Hamblin co-chairs
614.235.6682 or jet1649@att.net
419.947.1360 or jlh6225@centurylink.net



Central Virginia Chapter Studebaker Driver Club, Inc.



MEMBERSHIP APPLICATION

NAME:		
SPOUSE/PARTNER:		
ADDRESS:		
CITY:	ST:	ZIP:
TELEPHONE: () EMAIL:		
Membership number in Studebaker Driver's Club, Inc This is a requirement for local membership.	,,,,,,,,,,,,,,,,,,,,,,,,,,,,,,,,,,,,,,	(Found on your membership card)
Annual dues are \$15.00 per person/couple (Both husband and Checks should be made payable to "Central Virginia Chap		nbers)
Please list the model, year and series name of any Studebake requirement for membership)	er vehicles you own. (6	Ownership of a Studebaker is not a
1)		
2)		
3)		

Please mail with dues to:

George Marshall Treasurer CVC/SDC 12302 Bailey Oak Pl Midlothian, VA 23112-6895